

Guide Price £350,000 Leasehold

2 bedroom flat

Highfield Close Hither Green

Read all about it...

This fantastic two-bedroom flat is situated in Highfield Close, a quiet purpose built block in the popular Meridian South Development. Ideally located just 0.6 miles from Hither Green Station, providing a range of commuter services into Central London and just a stone's throw away from a variety of local amenities including a Tesco Express, Anytime Fitness Gym and the open spaces of Mountsfield Park, with tennis courts, a bowling green, playground and Mountfield Park cafe.

Internally the flat has been neutrally decorated and is in good condition throughout, perfect for first time buyers. Set on the first floor, the property features a bright and spacious lounge and located off of the hallway is a modern kitchen, three-piece bathroom, two storage cupboards- providing ample storage space, and two bedrooms, the primary bedroom featuring a large built-in wardrobe. The property also benefits from an allocated parking space.

Tenure: Leasehold - 92 Years | Council Tax: Lewisham Band C

FIRST FLOOR

Entrance Hall

Pendant light, storage cupboards, fitted carpet

Bedroom

13'1" x 8'8" (3.99m x 2.64m)

Pendant light, side facing double glazed window, radiator, fitted wardrobe, fitted carpet

Bedroom

13'1" x 6'7" (3.99m x 2.01m)

Pendant light, side facing double glazed window, radiator, fitted carpet

Lounge/Diner

16'7" x 11'7" (5.05m x 3.53m)

Pendant lights, side facing double glazed window, radiator, vinyl flooring.

Kitchen

9'10" x 6'11" (3.00m x 2.11m)

Spotlights, rear facing double glazed window, matching wall and base units, stainless steel sink with drainer and single mixer tap, tile splashback, integrated oven and gas hob, tile flooring.

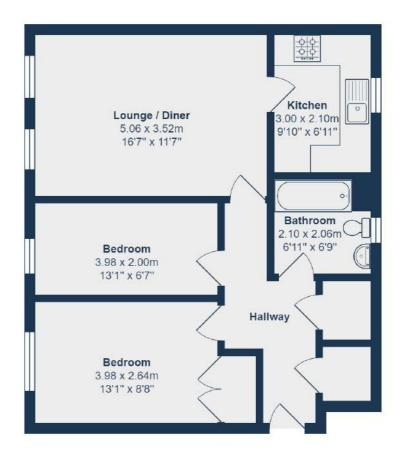
Bathroom

6' 11" x 6' 9" (2.11m x 2.06m)

Ceiling light, side facing double glazed window, freestanding wash basin, panel enclosed bath/shower, W/C, tile flooring

Like what you see?

Call **020 8852 0026** or email us at **hithergreen@stanfordestates.london** to arrange a viewing or request further information



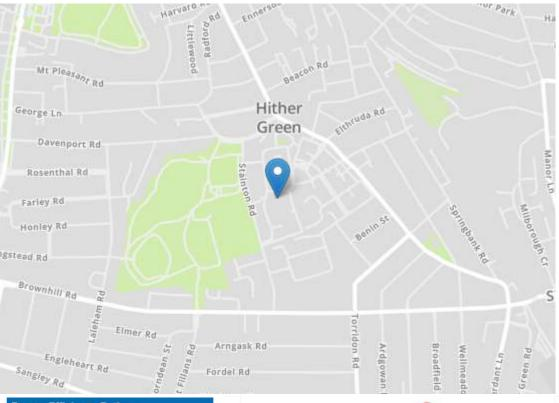
Total Area: 61.5 m2 ... 662 ft2

Drawn for Stanfords Sales & Lettings

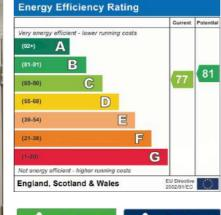
This floorplan is for illustrative purposes only. Whilst every effort has been made to ensure the accuracy of the plan, the dimensions and total area are approximated only and should not be relied upon.

















naea | propertymark



Robert Stanford Estates property particulars are produced in accordance with the Consumer Rights Act (2015) and should not be construed as a contract or offer. The contents of these property particulars are to provide a general illustration only and are inconsequential to any decisions to purchase a property. A potential buyer accepts that all representations made by these particulars are made in good faith on behalf of the seller and require verification by a buyersât legal and professional representatives prior to an exchange of contracts. We offer no guarantees for any structural component, service or appliance and while we make every effort to take accurate measurements and distances, they are illustrative only. Any reliance you place on information within these particulars is therefore strictly at your own risk.